HOUSETRAINING AT A GLANCE

Use this quick reference-housetraining guide to help your puppy use natural instincts for gentle, quick, and effective house (behavior) training.

Post on your cupboard door or refrigerator

To prevent undesirable elimination:

Do not let your puppy wander all over without supervision. Keep the pup confined in a small area like a kennel, crate or utility room. Prevent mistakes and reward desired behaviors.



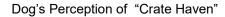


Therapeutic/Occupational Chew Toys





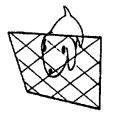






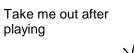
Regular Wellness Health Check-Ups!

When the puppy sniffs and circles around, take her to elimination area. Pups instinctively desire to eliminate after being confined, eating, drinking, playing, resting or sleeping.





A baby gate works Great! Take me out after being confined and after eating ... don't forget to feed me and I need some water!





&

Sleeping 7777777'sss






Feed your puppy a measured amount of food. When the puppy walks away or after about 10-15 minutes, pick up the bowl unless your Vet recommends otherwise. Then follow steps 1-5 on the next page.

5 to 30 minutes after any of these activities follow steps 1-5 to help your puppy eliminate in the chosen area

- 1. Take the puppy to the selected place for elimination
- 2. Say special words that you want your pup to associate with desired behavior
- 3. When puppy begins to eliminate, say quiet words of praise 4. When puppy is done, praise enthusiastically, pet & reward with food or play. Do not bring them directly back in ... play or walk a minute ...



- 5. Reward each and every time with praise, but as your puppy learns, give food rewards intermittently ... use play or a walk ...as a motivator for desirable behaviors ...
 - 6. Socialize your puppy to things s/he will see as an adult dog.



7. Use gentle, positive, reward based training ...



*Awareness, Education, Relationship, Well-Being *